Weekly Market Pulse check by TDMM

22 Nov - 29 Nov, 2024



Crypto Scoreboard

Rank	Name	Price	24h%	7d%	Market Cap	Volume(24h)	Circulating Supply	Last 7 Days
1	Bitcoin BTC	\$96,335.29	▲ 0.58%	▼ 2.60%	\$1,906,361,900,705	\$48,485,970,451 503,498 BTC	19,788,821 BTC	my my
2	Ethereum ETH	\$3,593.31	▼ 0.48%	▲ 6.15%	\$432,771,388,64	\$29,244,925,553 8,157,614 ETH	120,437,986 ETH	man May Man
3	Tether USDT	\$1.00	▼ 0.07%	▼ 0.10%	\$133,219,417,825	\$120,522,413,691 120,505,751,072 USDT	133,205,067,986 USDT	and apply and
4	Solana SOL	\$241.15	▲ 0.36%	▲ 7.85%	\$114,519,156,997	\$3,759,687,956 15,618,038 SOL	474,897,057 SOL	way of the same of
5	BNB BNB	\$656.15	▲ 0.19%	▲ 3.20%	\$94,493,041,503	\$2,382,123,106 3,630,419 BNB	144,009,926 BNB	words and the same of the same
6	XRP XRP	\$1.56	▲ 5.71%	12.49%	\$88,769,295,431	\$6,637,746,853 4,267,803,509 XRP	57,051,491,087 XRP	mmmmmmm
7	Dogecoin DOGE	\$0.4062	▼ 0.86%	▲ 2.36%	\$58,269,136,675	\$4,356,280,821 10,728,065,464 DOGE	146,988,106,384 DOGE	who have
8	S USDC USDC	\$0.999	▼ 0.00%	▼ 0.00%	\$59,705,496,059	\$7,717,878,507 7,718,238,773 USDC	39,435,617,031 USDC	mmshlyppy and man
9	Cardano ADA	\$1.04	▲ 2.98%	17.96%	\$39,433,269,336	\$1,581,724,858 1,512,311,966 ADA	35,073,778,164 ADA	Juny Marine
10	Avalanche AVAX	\$43.37	▼ 0.09%	▲ 18.97%	\$36,558,796,111	\$641,345,444 14,761,512 AVAX	409,269,018 AVAX	Man Manner


Top Movers & Shakers - 100 Coins

Name	7D	Name	7D
The Sandbox SAND	▲ 82.16%	Mog Coin MOG	→ 16.56%
Ethereum Name Service ENS	▲ 76.49%	Popcat (SOL) POPCAT	→ 16.15%
Stellar XLM	▲ 74.33%	Bonk BONK	→ 13.04%
Algorand ALGO	45.20 %	FLOKI FLOKI	→ 12.51%
Decentraland MANA	45.02%	© Cronos CRO	→ 10.31%
Fantom FTM	43.47%	Solana SOL	→ 7.58%
Celestia TIA	4 1.90%	Raydium RAY	→ 6.71%
Lido DAO LDO	4 40.16%	dogwihat WIF	▼ 5.57%
Polkadot DOT	▲ 35.98%	Pepe PEPE	▼ 5.01%
Sei SEI	▲ 35.62%	Sui SUI	→ 4.95%

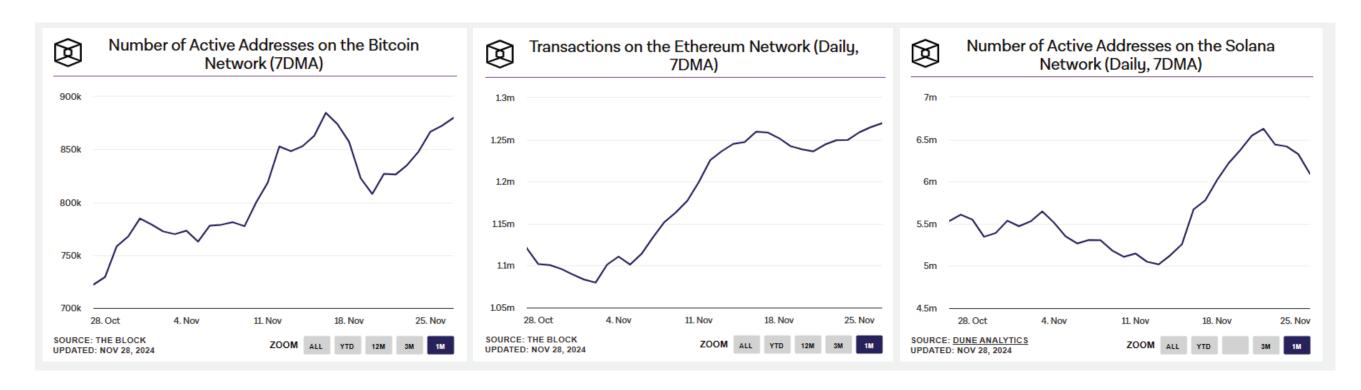
Sector Rundown

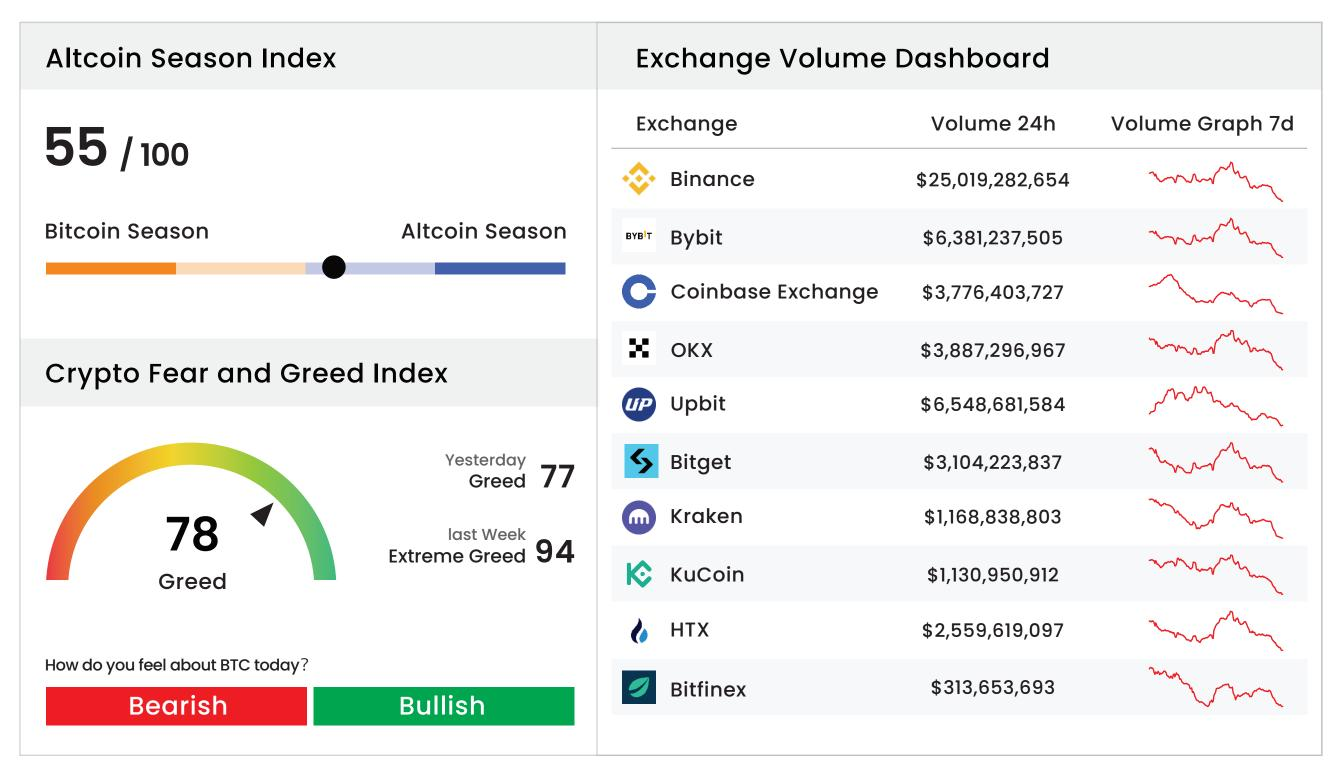
Sector	Change	Up	Down	Trend	RSI
QC 500	+16.37%	421	78	48 Neutral	57 Neutral
Currency	+14.38%	26	4	59 Neutral	65 Neutral
Platform	+26.28%	47	1	51 Neutral	65 Neutral
DeFi	+17.64%	44	6	47 Neutral	58 Neutral
Exchange	+11.40%	18	4	62 Neutral	61 Neutral
Meme	-4.013%	15	35	59 Neutral	47 Neutral
Game	+23.63%	40	1	35 Neutral	54 Neutral
NFT	+16.67%	20	2	37 Neutral	55 Neutral
Metaverse	+20.56%	13	2	42 Neutral	58 Neutral
Fan	+26.97%	4	0	25 Bearish	54 Neutral
Services	+20.34%	46	0	48 Neutral	60 Neutral

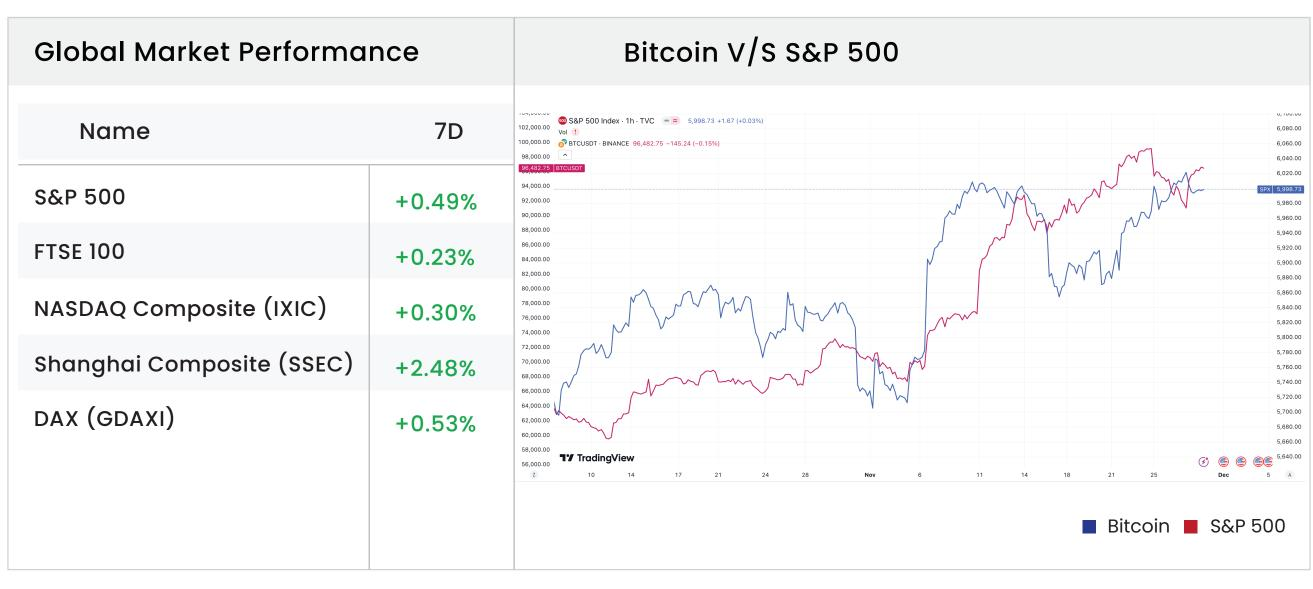
HeatMap 7D



On-Chain Analysis







NFT Landscape Overview







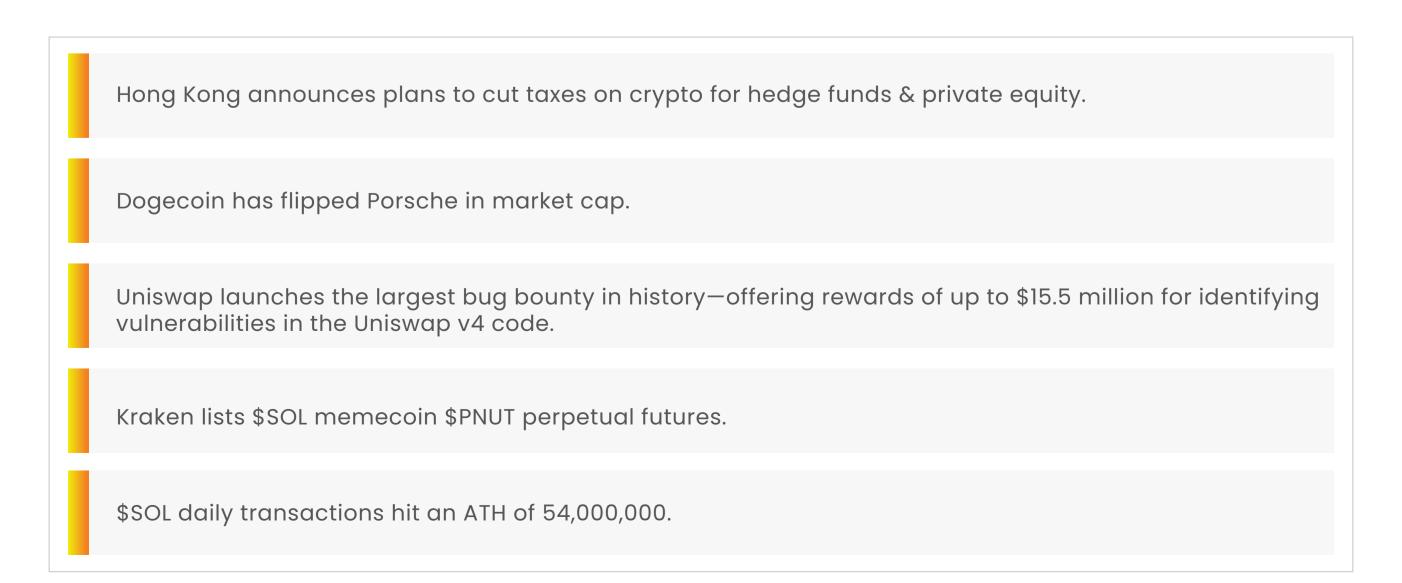


Market	Avg Price	Volume 7d
OKX NFT Marketplace	\$767.5 -26.07%	\$35.96M
OpenSea	\$208.97 -6.49%	\$34.44M
Blur	\$2.77k ▼ -2.24%	\$31.23M
CryptoPunks	\$138.16k 1.39%	\$7.87M
Element Market	\$3.95k +254.07%	\$6.84M
1 Tensor	\$352.52 +36.67%	\$5.87M
Immutable X Marketplace	\$47.73 • +99.21%	\$5.49M
Magic Eden	\$1.53k • +19.5%	\$4.99M
§ UniSat	\$320.6 ▼ -8.43%	\$3.78M
Axies Marketplace	\$1.03k ▼ -20.28%	\$1.01M

Top NFT Collections

	Name	Volume 7D	Est. Market Cap	Floor Price
onto day	BoredApeYachtClub	2,239.94 ETH	156,211.34 ETH	15.4 ETH
	veFenix	2,217.94 ETH	49.67 ETH	
	PudgyPenguins	2,127.59 ETH	112,372.94 ETH	12.8 ETH
	BTCat	8,051,789.16 MATIC	35,957,469.14 MATIC	25.5 MATIC
MAKER	Milady	984.59 ETH	61,612.05 ETH	6.2 ETH
	MutantApeYachtC	915.36 ETH	48,274.17 ETH	2.4499 ETH
AZUKI	Azuki	597.39 ETH	47,830.34 ETH	4.7775 ETH
	Liberty Cats	3,758,521.2 MATIC	410,824,397.17 MATIC	67,098.41 MATic
120	Bitcoin Puppets	17.55 BTC	1,216.32 BTC	
	Li Pudgys	453.47 ETH	26,965.37 ETH	1.2631 ETH

This Week's Hottest Headlines



About TDMM

TDMM, an integral part of the TradeDog Group, is an established crypto trading firm. The company excels in building scalable liquidity for digital assets, having generated over \$10 billion in trading volume. Leveraging decades of experience across top financial institutions in trading stocks, commodities, and digital currencies, TDMM has been active in the crypto markets since 2015, providing liquidity provisioning and market-making for legacy tokens such as XRP, BCH, ETH, ETC.

For more information or if we can help with anything, please visit

www.tdmm.io or contact us at inquiry@tdmm.io

Follow TDMM for more content: Twitter, LinkedIn, Instagram

Disclaimer

This material is for informational purposes only and intended for experienced institutional investors. It is not an offer, commitment, or personal advice. **TDMM** operates globally and may not be subject to local regulations. We may hold conflicting interests in the assets mentioned. Information is based on reliable sources but not guaranteed. Digital asset investments carry risks and may not suit all investors. **TDMM** is not liable for any losses, and this material cannot be copied or shared without permission.

Content Sources







