Weekly Market Pulse check by TDMM 09 Oct - 16 Oct, 2024



Crypto Scoreboard

Rank	Name	Price	24h%	7d%	Market Cap	Volume(24h)	Circulating Supply	Last 7 Days
1	Bitcoin BTC	\$66,990.32	▲ 2.26%	▲ 7.37%	\$1,324,283,861,580	\$49,080,419,6 732,663 BTC	19,768,287 BTC	Mary Mary Mary Mary Mary Mary Mary Mary
2	Ethereum ETH	\$2,614.02	▲ 0.11%	▲ 6.83%	\$314,692,265,267	\$21,985,605,665 8,409,082 ETH	120,386,200 ETH	The same of the sa
3	Tether USDT	\$0.9997	▲ 0.03%	▲ 0.04%	\$119,734,551,109	\$83,509,981,891 83,529,329,924 USDT	119,766,074,111 USDT	mynohuman
4	BNB BNB	\$591.59	▲ 0.98%	▲ 2.16%	\$86,332,071,644	\$2,033,484,108 3,438,620 BNB	145,931,795 BNB	manne
5	Solana SOL	\$153.95	▼ 1.23%	▲ 7.19%	\$72,319,354,116	\$3,433,117,865 22,309,105 SOL	469,744,684 SOL	and the same of th
6	S USDC USDC	\$0.9998	▼ 0.01%	▼ 0.00%	\$34,880,419,971	\$8,220,225,599 8,221,373,264 USDC	34,888,563,368 USDC	man mand my my man
7	XRP XRP	\$0.5406	▼1.29%	▲ 1.31%	\$30,624,741,157	\$1,225,816,342 2,264,513,385 XRP	56,645,058,199 XRP	why war why
8	Dogecoin DOGE	\$0.1171	▲ 0.19%	▲ 7.70%	\$17,140,893,240	\$1,348,113,110 7,724,839,542 DOGE	146,385,606,384 DOGE	Manyormana
9	TRON TRX	\$0.159	▼ 0.05%	▼ 0.51%	\$13,757,535,295	\$367,869,669 2,316,105,507 TRX	86,537,324,735 TRX	my hann
10	Toncoin TON	\$5.20	▼ 1.52%	▼ 0.07%	\$13,206,315,253	\$247,849,019 47,683,772 TON	2,538,203,843 TON	Amount of the same

Top Movers & Shakers - 100 Coins

Name	7D	Name	7D
Ethena ENA	▲ 54.81%	Helium HNT	→ 10.63%
cat in a dogs world MEW	25.16%	Conflux CFX	▼ 8.51%
Worldcoin WLD	24.79%	Maker MKR	→ 6.89%
Mog Coin WLD	▲ 23.92%	ОКВ ОКВ	4.25 %
Chiliz CHZ	21.52%	Wormhole W	→ 2.65%
Celestia TIA	▲ 17.92%	POL (ex-MATIC) POL	→ 2.49%
Brett (Based) BRETT	17.80%	Polygon MATIC	→ 1.76%
First Neiro On Ethereum NEIRO	17.1%	X Kaspa KAS	→ 0.85%
Jupiter JUP	16.39%	Internet Computer ICP	→ 0.47%
wantra om	▲ 13.92%	Quant NT	→ 0.34%

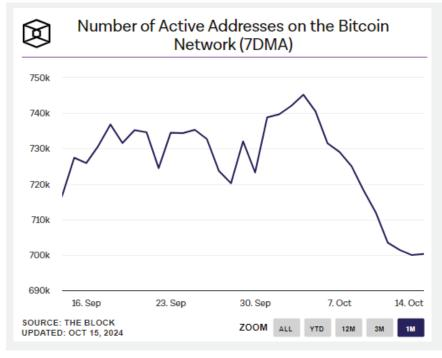
Sector Rundown

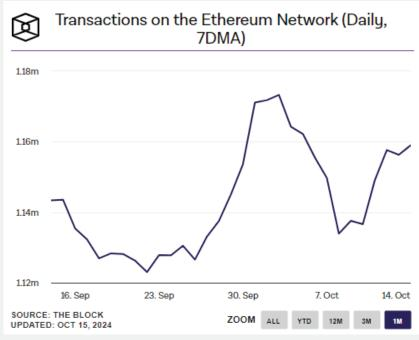
Sector	Change	Up	Down	Trend	RSI
QC 500	+5.19%	388	111	30 Neutral	47 Neutral
Currency	+4.16%	24	6	35 Neutral	52 Neutral
Platform	+2.25%	35	13	27 Bearish	48 Neutral
DeFi	+4.15%	38	12	27 Bearish	48 Neutral
Exchange	+1.83%	17	5	40 Neutral	49 Neutral
Meme	+20.52%	42	8	45 Neutral	38 Neutral
Game	+2.59%	30	12	19 Bearish	46 Neutral
NFT	+1.59%	15	7	21 Bearish	46 Neutral
Metaverse	+3.11%	12	3	22 Bearish	47 Neutral
Fan	+22.76%	4	0	20 Bearish	51 Neutral
Services	+2.60%	39	7	27 Bearish	48 Neutral

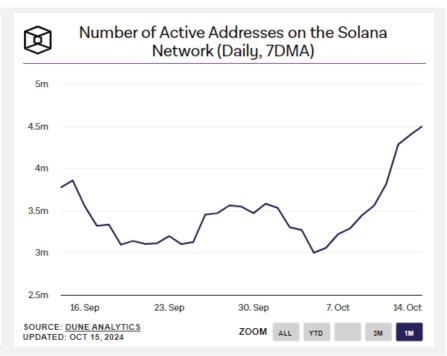
HeatMap 7D

втс	XRP \$0.5409 3.04 %	SHIB \$0.000018 4.83 %	UNI \$7.7843 6.86 %	FET \$1.4526 6.71 %	ICP \$7.9693 6.55 %	KAS \$0.1335 5.04 %	ETC \$19.38 5.16%	XLM \$0.093 2.94 %	WIF \$2.5245 3.41 %
\$67,061.97 4.94 %	DOGE \$0.1183 4.44 %	LINK \$11.23 4.38 %	LEO \$6.0295 0.74 %	STX \$1.8408 6.37%	FIL	RNDR	CRO	OP	INJ
ETH	TRX \$0.1594 -1.46 %	BCH \$357.77 10.37 %	LTC \$71.33 2.92 %	XMR \$154.48 2.43 %	\$3.7476 8.56 %	\$5.4617 5.55%	\$0.0781 2.9%	\$1.7427 5.42 %	\$20.90 7.78 %
\$2,609.88 6.49 %	TONCOIN \$5.2097 2.87 %	DOT \$4.3548 4.97 %	TAO \$623.76 -1.49 %	OKB \$41.24 0.45 %	\$0.5 6.78 	BAR	VET \$0.0233 4.83 %	ATOM \$4.4399 4.93 %	RUNE \$5.1249 9.39 %
BNB \$591.05	ADA \$0.3538 4.46 %	NEAR \$4.9941 7.98 %	APT \$10.31 1.3 %	IMX \$1.5604 10.05%		INT	WBT \$16.40 4.74 %	SEI \$0.4501 6.39 %	BONK 90,000022 8.68 %
SOL \$153.91 6.19 %	AVAX \$27.53 1.1 %	\$UI \$2.0417 0.42 %	PEPE \$0.00001 9.7 %	AAVE \$155.45 6.54 %	F. \$0.7: 7.61	TM	GRT \$0.1721 9.56 %	FL \$0.000 10.87 9	OKI !

On-Chain Analysis



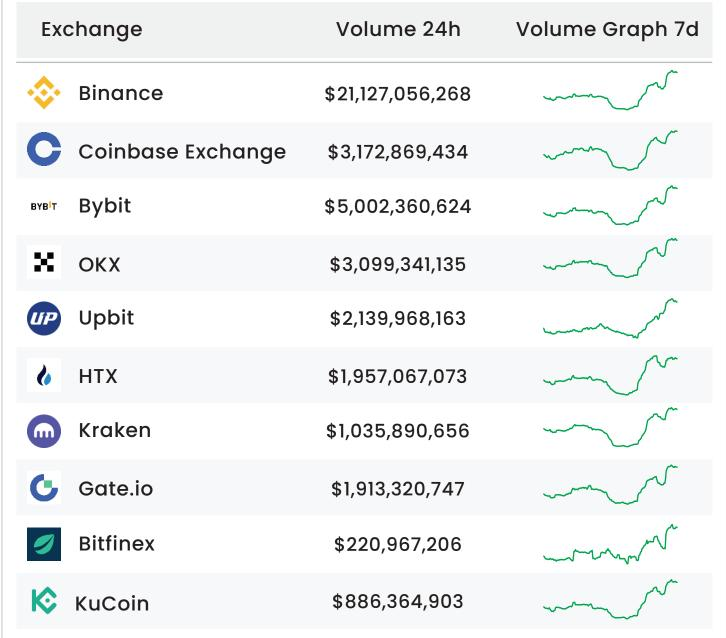




Trading Volume Hightlights

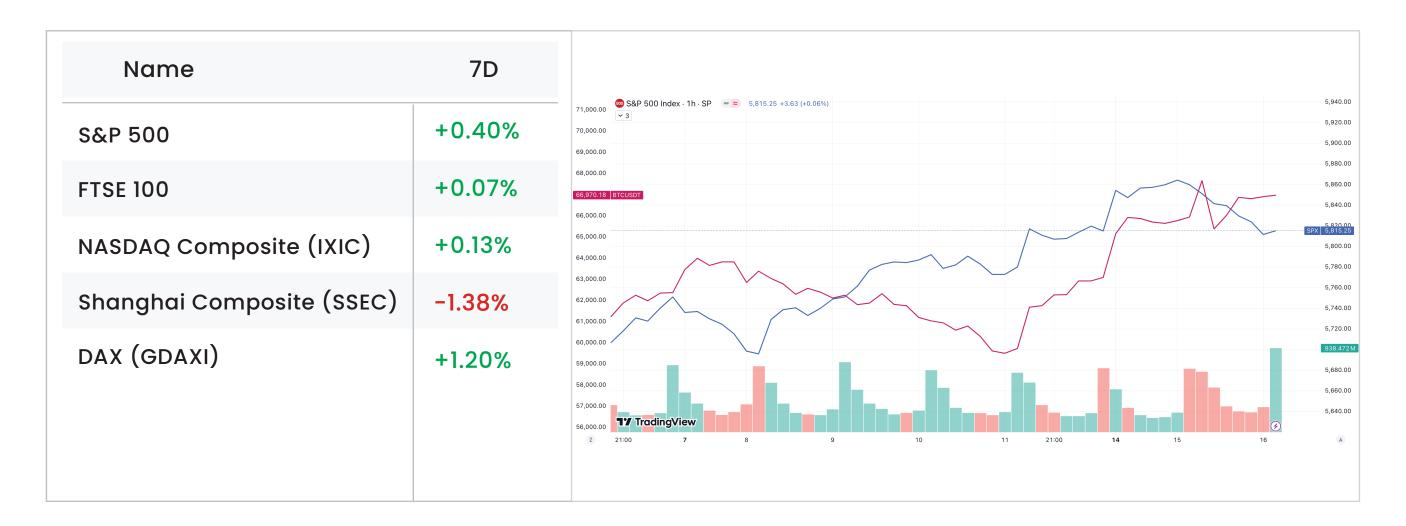
Exchange Volume Dashboard





Global Market Performance

Bitcoin V/S S&P 500



NFT Landscape Overview







TOP PERFORMING NFT MARKETPLACES BY TRADING VOLUME

Market	Avg Price	Volume 7d
(a) OpenSea	\$204.38 • +1.7%	\$47.25M
Blur	\$1.3k • +3.57%	\$18.27M
Magic Eden	\$286.42 • +21.3%	\$9.73M
§ UniSat	\$792.09 • +52.13%	\$5.72M
OKX NFT Marketplace	\$535.02 ▼ -9.57%	\$5.33M
Tensor	\$183.75 • +16.94%	\$5M
Element Market	\$1.64k • +1.94%	\$4.21M
CryptoPunks	\$79.42k ▼ -91.7%	\$2.51M
X2Y2	\$13.55k ▼ -260.86%	\$2.09M
SuperRare SupeRare.co	\$963.95k • +99.8%	\$1.92M

Top NFT Collections

Name	Volume 7D	Est. Market Cap	Floor Price	
Fruit	11,429,741.19 MATIC	2,568,915.66 MATIC	7,895.76 MATIC	
BoredApeYachtClub	1,38.48 ETH	107,696.09 ETH	13 MATIC	
Based Zaza	1,317.34 ETH	2,344.09 ETH	0.00075 ETH	
Milady	1,286.64 ETH	43,66.9 ETH	4.777 ETH	
Skies	8,699,360.5 MATIC	6,170,600.23 MATIC	13,835.05 MAT	
PudgyPenguins	1,210.84 ETH	79,598.38 ETH	8.9811 ETH	
Bitcoin Puppets	42.94 ETH	1,781.7 ETH		
Jewels	6,617,824.04 MATIC	585.71 ETH	3,800 MATIC	
Liberty Cats	940.65 ETH	4,092,621.35 MATIC	2 ETH	
Skies	934.02 ETH	6,214.65 ETH	2.055 ETH	

This Week's Hottest Headlines

Paxos launches stablecoin payment platform with Stripe, enabling global payments for PSPs using \$USDC and \$PYUSD

BlackRock's spot Bitcoin ETF surpasses \$1.6B in trading volume

Vitalik Buterin outlines ambitious plans to revolutionize Ethereum's proof-of-stake system

SingularityDAO plans to merge with Cogito Finance, SelfKey to form Al-focused Layer-2

Kamala Harris wants to legalise marijuana and ensure Crypto protections for Black men

About TDMM

TDMM, an integral part of the TradeDog Group, is an established crypto trading firm. The company excels in building scalable liquidity for digital assets, having generated over \$10 billion in trading volume. Leveraging decades of experience across top financial institutions in trading stocks, commodities, and digital currencies, TDMM has been active in the crypto markets since 2015, providing liquidity provisioning and market-making for legacy tokens such as XRP, BCH, ETH, ETC.

For more information or if we can help with anything, please visit

www.tdmm.io or contact us at inquiry@tdmm.io

Follow TDMM for more content: Twitter, LinkedIn, Instagram

Disclaimer

This material is for informational purposes only and intended for experienced institutional investors. It is not an offer, commitment, or personal advice. **TDMM** operates globally and may not be subject to local regulations. We may hold conflicting interests in the assets mentioned. Information is based on reliable sources but not guaranteed. Digital asset investments carry risks and may not suit all investors. **TDMM** is not liable for any losses, and this material cannot be copied or shared without permission.

Content Sources







