

## Crypto Scoreboard

Rank	Name	Price	24h%	7d%	Market Cap	Volume(24h)	Circulating Supply	Last 7 Days
1	Bitcoin BTC	\$62,284.33	▼1.99%	<b>▼</b> 2.46%	\$1,232,392,280,007	\$35,4558,169,983 539,164 BTC	19,761,231 BTC	Jun was
2	Ethereum ETH	\$2,424.80	▼2.24%	<del>▼</del> 8.06%	\$292,405,924,152	<b>\$16,467,017,382</b> 6,800,313 ETH	120,369,474 ETH	hammen
3	Tether USDT	\$0.9997	▼ 0.03%	<b>→</b> 0.01%	\$119,825,799,111	\$60,740,987,987,226 60,758,832,775 USDT	119,632,023,784 USDT	who was a second who was a second straining
4	BNB BNB	\$567.65	<b>▼</b> 1.04%	<b>→</b> 1.73%	\$83,311,072,873	<b>\$1,722,056,682</b> 3,056,822 BNB	145,932,786 BNB	Mummum
5	Solana SOL	\$143.21	<del>▼</del> 3.58%	<del>▼</del> 8.25%	\$67,312,586,677	<b>\$2,405,230,759</b> 16,89,922 SOL	468,369,648 SOL	human
6		\$1.00	▼0.00%	▲ 0.00%	\$35,271,166,691	\$6,724,724,445 6,725,161,931 USDC	35,350,090,405 USDC	Myggympymmm
7		\$0.5277	<b>▼</b> 2.39%	<b>→</b> 15.71%	\$29,893,859,787	<b>\$1,167,247,162</b> 2,215,867,977 XRP	56,564,039,920 XRP	my
8	Dogecoin DOGE	\$0.1074	▼ 5.69%	<b>→</b> 9.06%	\$15,747,301,101	<b>\$828,361,663</b> 7,724,839,542 DOGE	146,181,626, <mark>3</mark> 84 DOGE	Immunity h
9		\$0.1074	▲ 0.69%	<b>→</b> 0.52%	\$13,489, <mark>3</mark> 11,372	<b>\$321,445,695</b> 2,064,764,642 TON	2,525,918,442 TRX	mm
10		\$0.1557	<b>▼</b> 2.14%	▼ 10.67%	\$13,179,895,457	<b>\$217,308,685</b> 42,009,381 TRX	86,611,619,584 TON	Lunmin

## Top Movers & Shakers - 100 Coins

Name	7D	Name	7D
First Neiro On Ethereum NEIRO	<b>48.20%</b>	Beam BEAM	<del>•</del> 26.27%
Popcat (SOL) POPCAT	<b>▲</b> 19.42%	Ethena ENA	<del>•</del> 24.54%
FTX Token FTT	▲ 12.28%	Render RENDER	<del>~</del> 20.81%
	▲ 11.59%	a Arweave AR	<b>-</b> 19.28%
Aptos APT	▲ 10.34%	Lido DAO LDO	<ul><li>▼ 18.41%</li></ul>
Sui SUI	<b>▲</b> 7.67%	Injective INJ	<b>-</b> 16.91%
T Bittensor TAO	<b>▲</b> 6.97%	Starknet STRK	<b>-</b> 16.57%
Bitget Token BGB	<b>▲</b> 4.85%	Immutable IMX	<b>-</b> 16.53%
Wormhole W	▲ 3.31%	Xaspa KAS	<b>-</b> 16.39%
Worldcoin WLD	<b>▲ 2.65%</b>	Belium HNT	<b>→</b> 16.18%

#### Sector Rundown

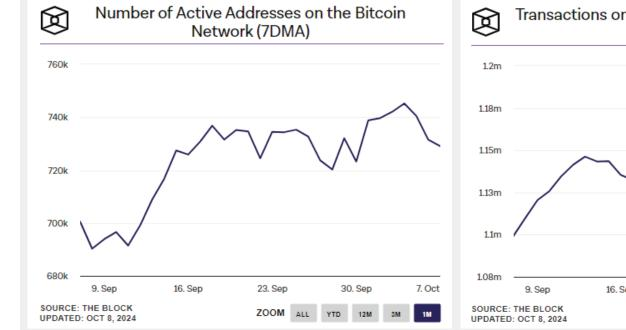
Sector	Change	Up	Down	Trend	RSI
QC 500	-4.51%	61	438	25 Bearish	44 Neutral
Currency	-4.26%	3	27	29 Bearish	49 Neutral
Platform	-7.19%	3	45	21 Bearish	44 Neutral
DeFi	-7.92%	3	47	21 Bearish	44 Neutral
Exchange	-2.29%	8	14	40 Neutral	47 Neutral
Meme	-3.61%	9	41	40 Neutral	35 Neutral
Game	-7.91%	5	37	14 Bearish	44 Neutral
NFT	-7.76%	5	17	16 Bearish	43 Neutral
Metaverse	-10.80%	0	15	18 Bearish	44 Neutral
Fan	-2.04%	2	2	10 Bearish	44 Neutral
Services	-7.12%	5	41	22 Bearish	45 Neutral

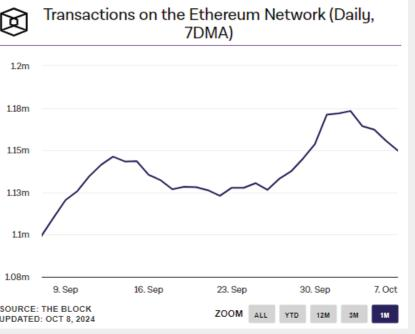
HeatMap 7D

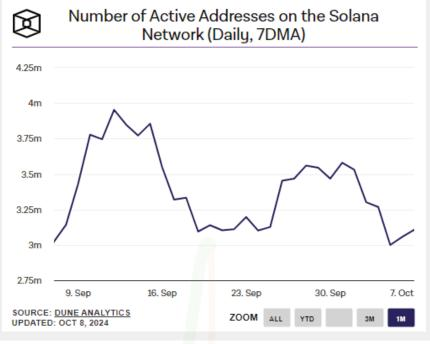
BTC	<b>SOL</b>	<b>TONCOIN</b>	<b>LINK</b>	<b>BCH</b>	<b>DOT</b>
	\$143.26	\$5.2031	\$11.03	\$324.99	\$4.1242
	-8.36 %	-10.3 %	-9.28 %	-5.89 %	-8.91 %
\$62,428.98 -2.39 %	<b>XRP</b> \$0.5295	<b>ADA</b> \$0.3518 -8.28 %	<b>NEA</b>	R	
\$2,426.99 -8.16 %	-15.62 % DOGE \$0.1074 -9.02 %	<b>AVAX</b> \$26.53 -7.38 %	-8.25 % SU \$2.0122 7.68 %	\$5.9717 -0.03 %	O LTC \$65.24 -4.2 %
<b>BNB</b>	<b>TRX</b>	<b>SHIB</b>	UN	Ş	<b>TAO</b>
\$571.43	\$0.1559	\$0.000017	\$7.14		21.57
-1.53 %	-0.34 %	-5.97 %	-8.67 %		47%

Weekly Market Pulse check by TDMM

#### On-Chain Analysis

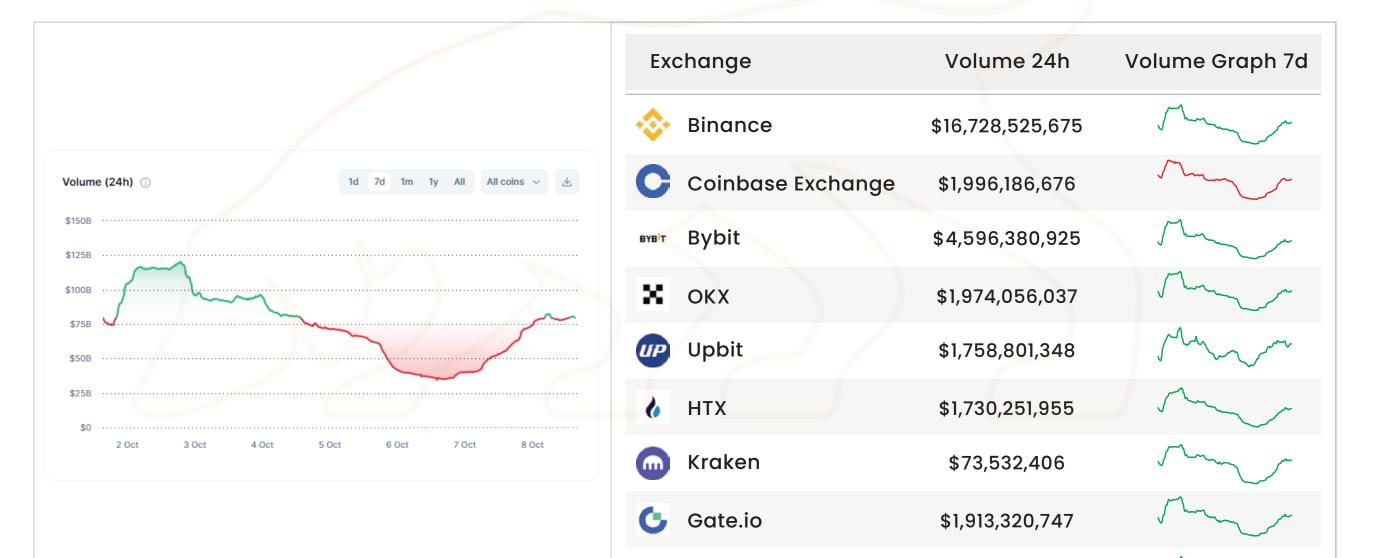







#### Trading Volume Hightlights

#### Exchange Volume Dashboard

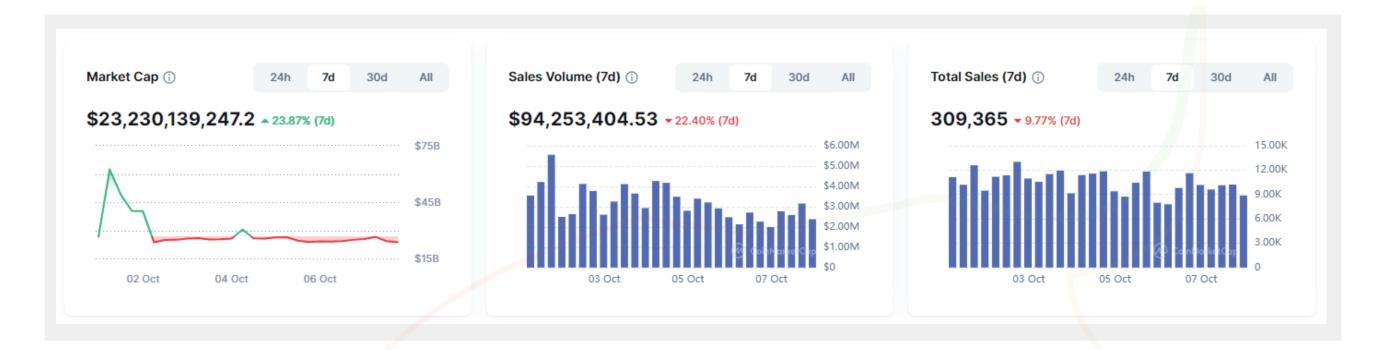






Weekly Market Pulse check by TDMM

#### NFT Landscape Overview



	Market	Avg Price	Volume 7d
	CryptoPunks	\$955.61k +1,073.44%	\$58.47M
	OpenSea	\$258.96 ▼ -14.7%	\$51.92M
	Blur	\$1.32k ▲ +0.302%	\$14.45M
TOP	OKX NFT Marketplace	\$578 <mark>.59</mark> ▼ -15.92%	\$5.81M
PERFORMING	Magic Eden	\$252.44 ▼ -30.62%	\$5.16M
NFT MARKETPLACES	🔹 Element Market	\$1.41k ▼ -19.4%	\$4.16M
<b>BY TRADING VOLUME</b>	S UniSat	<b>\$617.06</b> +16.49%	\$3.14M
	Tensor	\$144.13 -1.49%	\$2.99M
	Sorare	\$14.78 -14.7%	\$1.25M
	fantasy.top	\$57.68 ▼ -23.28%	\$1.04M

#### Top NFT Collections

Name	Volume 7D	Est. Market Cap	Floor Price
Skies	2,883 ETH	882.46 ETH	2.054 ETH
😻 BTCat	10,302,715.78 MATIC	79,679,112.78 MATIC	45.18 MATIC
🍯 Fruit	1,574.59 ETH	367.26 ETH	1.129 ETH
NoUnkes	1,521.48 ETH	5,107.53 ETH	0.0002 ETH
A Lil Penguins	1,399.89 ETH	9,250.06 ETH	1.03 ЕТН
Skies	8,270,803.54 MATIC	5,718,385.56 MATIC	13,18 <mark>5 MATIC</mark>
BoredApeYachtClub	994.3 ETH	127,414.95 ETH	10.95 ETH
Jewels	909.88 ETH	585.71 ETH	0.677 ETH
Liberty Cats	5,591,845.99 MATIC	637,882,115.7 MATIC	92,150.37 MATIC
Bitcoin Puppets	31.55 BTC	1,337.67 BTC	

# This Week's Hottest Headlines

Nick Szabo has become the leading candidate to be revealed as Satoshi Nakamoto in HBO's upcoming documentary, after surpassing Len Sassaman in Polymarket's betting odds.

The National Bank of Bahrain introduces the country's first-ever #Bitcoin investment product.

Founder of Crypto 'Ponzi' Scheme IcomTech Sentenced to 10 Years in Prison

Visa launches platform for managing tokenized digital assets.

# Grayscale has introduced the Aave Trust, providing investors exposure to Aave's \$AAVE token, a major player in decentralized lending on Ethereum.



# About **TDMM**

**TDMM**, an integral part of the TradeDog Group, is an established crypto trading firm. The company excels in building scalable liquidity for digital assets, having generated over \$10 billion in trading volume. Leveraging decades of experience across top financial institutions in trading stocks, commodities, and digital currencies, TDMM has been active in the crypto markets since 2015, providing liquidity provisioning and market-making for legacy tokens such as **XRP, BCH, ETH, ETC**.

For more information or if we can help with anything, please visit www.tdmm.io or contact us at inquiry@tdmm.io

Follow TDMM for more content: Twitter , LinkedIn , Instagram

## Disclaimer

This material is for informational purposes only and intended for experienced institutional investors. It is not an offer, commitment, or personal advice. **TDMM** operates globally and may not be subject to local regulations. We may hold conflicting interests in the assets mentioned. Information is based on reliable sources but not guaranteed. Digital asset investments carry risks and may not suit all investors. **TDMM** is not liable for any losses, and this material cannot be copied or shared without permission.

#### **Content Sources**



Weekly Market Pulse check by TDMM